# **BOSTON COLLEGE CLASS OF 2017**

### COLLEGE SENIOR SURVEY

The College Senior Survey (CSS) collects information about students' experiences, attitudes and perceptions as they leave college. In 2017, 1,149 Boston College seniors participated in the survey, a 51% response rate.

### **ACTIVITIES IN COLLEGE**

# Boston College sample 77% vs. 65% Held an internship 72% vs. 62% Held a leadership position in an organization 65% vs. 50% Played club, intramural, or recreational sports 54% vs. 34% Studied abroad 42% vs. 63% Completed a culminating experience

### PERSONAL GROWTH



Seniors were asked to rate themselves on traits compared with the average person their age.

On the majority of self-ratings, a greater percentage of Boston College seniors rated themselves above average or in highest 10% compared to their peers.

Leadership skills ratings by Boston College seniors have been on a steady rise since 2007.

### Higher than peers

Writing ability
Academic ability
Leadership ability
Mathematical ability
Drive to achieve
Physical health
Understanding of others
Public speaking ability
Intellectual self-confidence

Statistically significant differences between Boston College and peers from all baccalaureate-level institutions are displayed.

## **FUTURE PLANS**



met with an advisor/counselor about career plans. An *increase* from 72% percent in 2007.

Participated in an undergrad

esearch program



**performed volunteer work** senior year. An *increase* from 63% percent in 2007.



91%

Agreed that Boston College prepared them for their career

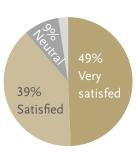


93%

Agreed that Boston
College prepared them for
advanced education

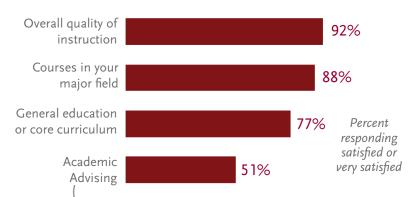
### STUDENT SATISFACTION

89%
of BC seniors were
satisfied or very satisfied
with their
overall college
experience



**8** of B

of BC seniors would **select the same institution** if they were to make their college choice again.



Boston College satisfaction with **academic advising** *increased* from 40% percent in 2007.

# IMPACT OF BOSTON COLLEGE

### THE FRESHMAN SURVEY AND COLLEGE SENIOR SURVEY

As a follow up to the CIRP Freshman Survey (TFS), the CSS allows us to evaluate the academic and personal development of the same cohort of students over their college experience and to assess the impact of institutional programs, policies, and practices on the students' experiences and outcomes.

Students are asked as freshmen, then again as seniors...

### **GOALS** THEY VALUE

Boston College students

in some measures of civic engagement and personal

growth from freshman to

demonstrate a greater increase

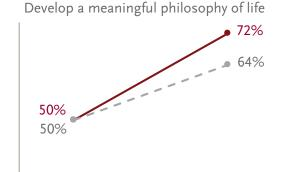
senior year than do their peers.

Percentage of students reporting it is **essential or very important** to them personally, that

Influence social values

64%
59%

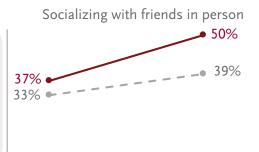
46%
Boston College
National sample




### **TIME SPENT** PARTICIPATING IN ACTIVITIES

Percentage of students spending more than 10 hours per week...

Boston College students report a *greater increase* in these social activities from freshman to senior year than do their peers.



Participating in student clubs/groups



# RATE THEIR SKILLS/ABILITIES COMPARED TO PEERS THEIR AGE

**Boston College** 

National sample

Percentage of students rating themselves above average or highest 10% for...

Like their peers, Boston
College students' assessment
of their math skills decreases
between freshman and senior
year, while their
assessment of their writing
skills increases.

